

SURE-LITES ALL-PRO | ATLITE

EXIT & EMERGENCY

Sure-Lites, All-Pro and AtLite offer reliable and code compliant solutions for all your exit and emergency needs.

SURE-LITES EMERGENCY LIGHTING

Innovative Design. Dependable.



Sure-Lites offers emergency lighting fixtures, exit signs and battery packs, including Chicago and New York code compliant solutions ideal for commercial and industrial applications.

SELHP

EMERGENCY LIGHTING

- Provides emergency lighting for a minimum of 90 minutes
- Up to 100 feet of emergency egress coverage
- · Long life LED's with LiFePO4 battery, 3 watts remote capacity
- · Labor savings self-diagnostics option
- · Wall and ceiling mount







Catalog Number	Description	Finish	Replaces Up To	Coverage	Voltage	Watts	UPC
SELHP100R3	2 Head, LiFePO4	White	2 - 24W Hal. Heads	100 ft.	120~277V	2.6W	080083276721
SELHP100R3SD	2 Head, LiFePO4, Self Diagnostic	White	2 - 24W Hal. Heads	100 ft.	120~277V	4.6W	080083276707

SEL Series

EMERGENCY LIGHTING

- · Designed to reduce egress system cost and maintenance and improve reliability
- Proprietary adjustable AccuLED Optics[™] and injection-molded, high-impact thermoplastic housing
- · Long life LED's, no maintenance nickel cadmium battery
- EZ hang feature reduces installation time and cost
- · Labor savings self-diagnostics available in SD models









	Seir-diagnostics						
Catalog Number	Description	Finish	Replaces Up To	Coverage	Voltage	Watts	UPC
SEL17	2 Head, NiCad	White	2-5.4W INC. Heads	17 ft.	120-277V	0.78W	080083722143
SEL25	2 Head, NiCad	White	2-9W INC. Heads	25 ft.	120-277V	0.6W/0.64W	080083736669
SEL25SD	2 Head, NiCad, Self-Diagnostics	White	2-9W INC. Heads	25 ft.	120-277V	0.67	080083723027
SEL50	2 Head, NiCad	White	2-12W INC. Heads	50 ft.	120-277V	1W/1.02W	080083733347
SEL50SD	2 Head, NiCad, Self-Diagnostics	White	2-12W INC. Heads	50 ft.	120-277V	1.19	080083733361

SELW Outdoor Series

EMERGENCY LIGHTING

- Code compliant, wet location for outdoor use; Standard 0°C to 40°C temperature rating
- · Designed to reduce egress system cost and maintenance and improve reliability
- Proprietary adjustable AccuLED Optics™; 25 feet of emergency egress coverage
- Injection-molded, high-impact thermoplastic
- · Long life LED's, No maintenance nickel cadmium battery











Catalog Number	Description	Finish	Replaces Up To	Coverage	Voltage	Watts	UPC
SELW25BZ	2 Rotatable Heads, NiCad	Bronze	2-9W INC Heads	25 ft.	120-277V	1.4	080083764037

SURE-LITES EMERGENCY LIGHTING

White

LPX Series

EXIT SIGNAGE

- · Injection-molded polycarbonate housing
- Field-Selectable for single or double face; red or green illumination

Self Powered, Univ. Red and Green

- Snap-out or snap-in chevron directional indicators
- · EZ key external battery disconnect





Catalog Number Description



120/277V



0.98W/1.03W

080083532773

LPXC SERIES

EMERGENCY LIGHTING

- Injection-molded polycarbonate housing
- Field-Selectable for single or double face; red or green illumination
- · Snap-out or snap-in chevron directional indicators
- · EZ key external battery disconnect











Catalog Number	Description	Finish	Replaces Up To	Coverage	Voltage	Watts	UPC
LPXC25	2 Heads, Unv. Red and Green, Remote Cap.	White	2-9W INC Heads	25 ft.	120/277V	3.2 W at 277 V	080083770922

CHX Series

EXIT SIGNAGE

- · Chicago code compliant exits are ideal for general purpose applications
- Extensive range of field-installed accessories and choice of faces
- Lens installs from side of fixture for convenient maintenance
- · Steel canopy allows ceiling or end mounting
- Rear universal pattern knockouts for direct mounting to j-box









Catalog Number	Description	Finish	Replaces Up To	Coverage	Voltage	Watts	UPC
CHX60	AC Powered, Steel	White	2-12 W INC Heads	N/A	120/277V	3	080083573615
CHX61	AC Powered, Steel	White	2-12 W INC Heads	N/A	120/277V	3	080083574629
CHX70	Self Powered, Steel	White	2-12 W INC Heads	N/A	120/277V	3	080083576753
CHX71	Self Powered, Steel	White	2-12 W INC Heads	N/A	120/277V	3	080083567614
CHXC71	Self Powered Combo Unit, Steel	White	2-12 W INC Heads	60 ft.	120/277V	3.6	080083771271

SURE-LITES EMERGENCY LIGHTING

SCX Complete Edge Lit Exit

EXIT SIGNAGE

- Universal mount: surface ceiling, wall, end mount, recessed ceiling and wall mount
- · Pivot housing for sloped ceiling or back wall mount
- Single-sided clear and double-sided mirror lens panels included
- Bright red or green LED sources
- Battery backup models provide 90 minutes of emergency run time







Catalog Number	Description	Finish	Replaces Up To	Coverage	Voltage	Watts	UPC
SCX70R	Self Powered, Red Aluminum	Satin Aluminum	N/A	N/A	120/277V	3.14	080083277704
SCX70G	Self Powered, Green Aluminum	Satin Aluminum	N/A	N/A	120/277V	2.94	080083277728

XR Series

EMERGENCY LIGHTING

- Emergency light with minimum of 90 minutes runtime; Chicago and New York City compliant
- · 20-gauge sheet metal housing; Heads are fully adjustable and 300 lumens each
- Designed to reduce egress system cost and maintenance and improve reliability
- Proprietary adjustable AccuLED Optics™, No maintenance nickel cadmium battery
- External battery disconnect and EZ Hang feature reduces installation time and cost











EBP Series

EMERGENCY BATTERY PACKS

- Battery Pack automatically switches to emergency mode when AC power fails
- Maintains illumination of a fixture for a minimum of 90 minutes
- UL 924 classified for field retrofit installation
- · Labor savings self-diagnostics available in SD models









LED Emergency Battery Pack

LED Emergency Battery Pack

Fluorescent Emergency Battery Pack

Catalog Number	Description	Voltage	Watts	UPC
EBPLED7W	LED Emergency Battery Pack	120/277V	7	080083732265
EBPLED14W	LED Emergency Battery Pack	120/277V	14	080083732272
EBPLED-7.5WSD	LED Emergency Battery Pack, Self-Diagnostics	120/277V	7.5	080083158621
EBPLEDLP-10WSD	LED Emergency Battery Pack, Self-Diagnostics	120/277V	10	080083158645
EBPLED14WSD	LED Emergency Battery Pack, Self-Diagnostics	120/277V	14	080083191529

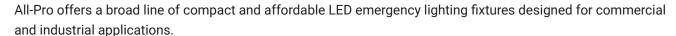
Fluorescent Emergency Battery Pack

Catalog Number	Description	Voltage	Watts	UPC
EBP500	Fluorescent Emergency Battery Pack	120/277V	2.7	080083906741
EBP1400	Fluorescent Emergency Battery Pack	120/277V	3.8	080083912162



ALL-PRO EMERGENCY LIGHTING

Compact Design. Value Focused.



AP2SQLED30 Series

EMERGENCY LIGHTING

- · Next generation square head emergency light
- Provides up to 30 feet of egress coverage for 90 minutes
- Each adjustable square head outputs 80 lumens
- No maintenance nickel cadmium battery
- Universal j-box mounting pattern and snap-fit polycarbonate housing







Catalog Number	Description	Finish	Replaces Up To	Coverage	Voltage	Watts	UPC
AP2SQLED30	2 Head, NiCad 30' Egress	White	2-9W INC Heads	30 ft.	120/277V	2 at 277V	080083264285

APEL Series

EMERGENCY LIGHTING

- Emergency light with a minimum of 90 minutes of run time
- · No maintenance nickel cadmium battery
- · Fully adjustable LED heads maximizes design flexibility
- Components are injection-molded, high impact thermoplastic
- · Universal j-box mounting pattern and snap-fit housing









Replaces Up To

White 2-5.4W INC Heads

APELMINI

EMERGENCY LIGHTING

- Provides emergency lighting for a minimum of 90 minutes
- Up to 17 feet of emergency egress coverage
- Compact, high impact thermoplastic housing: 5-1/4" x 4-3/4"
- Universal J-box mounting pattern, three conduit entry points
- Operating temperature range of 10°C to 40°C

2 Head, NiCad









ALL-PRO EMERGENCY LIGHTING

APX Series

EMERGENCY LIGHTING

- · Economical LED exit sign for general purpose applications
- Durable, injection-molded, thermoplastic material resists discoloration
- · Field-Selectable red or green LEDs and faces
- Universal configurations (single- and double-face); Universal mounting (ceiling, wall and end)











Catalog Number	Description	Finish	Voltage	Watts	UPC
APX7RG	Self Powered, Unv. Red/Green	White	120/277V	1.05W at 277V	080083281107

APC Combo Series

EMERGENCY LIGHTING

- Economical LED combo unit; Exit and LED emergency lighting heads
- Durable, injection-molded, thermoplastic material resists discoloration
- Field-Selectable red or green LEDs and faces
- Universal configurations (single- and double-face); Universal mounting (ceiling, wall and end)
- · Low-voltage disconnect, Line-Latched; Brownout circuit











Catalog Number	Description	Finish	Replaces Up To	Coverage	Voltage	Watts	UPC
APC7RG	2 Heads, Unv. Red/Green	White	2-5.4W Inc. Heads	17 ft.*	120/277V	4.04W at 277V	080083280827
APCH7RG	2 Heads, Unv. Red/Green, Remote Cap.	White	4-5.4W Inc. Heads	34 ft.*	120/277V	3.79W at 277V	080083280865

^{*}Egress coverage with APCH + Remote head units

APWR Series

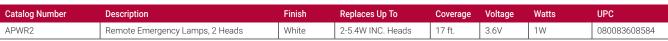
EMERGENCY LIGHTING

- Emergency lighting remote heads unit; Allows for 17 feet of emergency egress coverage
- · Adjustable heads adjust 80° from vertical with 358° rotation
- · Wet location listed and can be used indoors or outdoors
- · Injection-molded thermoplastic material
- · Universal mounting plate; Flame-resistant and impact-resistant











^{*}Egress coverage with APELH2 + Remote head units.

Durable Design. Built-to-Last.

AtLite offers durable and dependable emergency lighting and exits for commercial and industrial applications that are also approved for the New York City market.

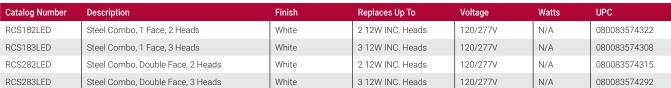
RCS Combo Series

EXIT SIGNAGE

- · New York City compliant LED combo exit sign
- Heavy-duty, 20-gauge steel housing and face plate provides durability
- Energy-efficient, long-life LED's; illuminated by field-replaceable LED strip
- · Single or double face with maximum of three heads for ultimate flexibility







Rival RXS Series

EXIT SIGNAGE

- · New York City compliant steel LED exit sign
- · Heavy-duty, 20-gauge steel housing with canopy
- Energy-efficient, long-life LED's; illuminated by field-replaceable LED strip
- Universal configurations (single- and double-face); Universal mounting (ceiling, wall and end)







White

Replaces Up To

2 9W INC. Heads

2 9W INC. Heads

REL Series

EMERGENCY LIGHTING

· New York City compliant steel LED emergency light

Description

- · Heavy-duty, 20-gauge steel housing and face plate for maximum durability
- Long-lasting, high-efficiency LED heads; maintenance-free nickel cadmium battery

Steel Emergency Light, 2 Heads, 2 Remotes

Steel Emergency Light, 3 Heads, 5 Remotes

· Brownout protection; low-voltage disconnect



Catalog Number

10REL36-LED42

10REL72-LED83





ATLEMINI Series

EMERGENCY LIGHTING

- New York City compliant LED emergency light with 90 minutes of run time
- J-box and conduit knockouts for easy installation; wall or ceiling mount applications
- · Long-lasting, energy-efficient LED heads; maintenance-free nickel cadmium battery
- · Available with two or three 80 lumen rotatable heads









AUX Edge-Lit Exit Series

EXIT SIGNAGE

- Edge-lit Exit allows seamless presence in architecturally significant surroundings
- · Labor savings self-diagnostics, New York City compliant
- Universal mounting; Universal Lens (clear, mirror, white and single- and double-sided)
- · Ordering and installation simplified as all housing and lens options are included







Catalog Number	Description	Finish	Voltage	Watts	UPC
AUXSSD	Unv. Self Powered, Self-Diag.	Silver	120/277V	1.1 at 277 V	080083703296
AUXSSD6	Unv. Edge Lit, Self Powered	Silver	120/277V	0.9/1.1W	080083718115
AUXSSD-SP PACK	Unv. Self Powered, Self-Diag., Single Pack	Silver	120/277V	1.1 at 277 V	080083848669

ACX Complete Edge Lit Exit

EXIT SIGNAGE

- · Surface ceiling, wall, end mount, recessed ceiling and wall mount
- · Pivot housing for sloped ceiling or back wall mount
- NYC Compliant 8" letter single-sided clear and double-sided mirror lens panels included
- Battery backup models provide 90 minutes of emergency run time
- · NFPA approved field installable directional chevrons included







Catalog Number	Description	Finish	Replaces Up To	Coverage	Voltage	Watts	UPC
ACXN0R	Self Powered, Aluminum	Satin Aluminum	N/A	N/A	120/277 V	3.14	080083277742



