WaveLinx Low-Voltage

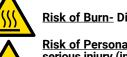
1200W Power Module

WARNING WARNING WARNING W A S A S A S A S A S A S A S A S A S A S A S A S A S A



<u>Risk of Fire, Electrical Shock, Cuts or other Casualty Hazards-</u> Installation and maintenance of this product must be performed by a qualified electrician. This product must be installed in accordance with the applicable installation code by a person familiar with the construction and operation of the product and hazards involved. For continued protection against shock hazard replace all covers and guards after field wiring is completed.

<u>Risk of Fire and Electric Shock-</u> Before installing or performing any service, the power MUST be turned OFF. All installations should be in compliance with the National Electric Code and all state and local codes.



<u>Risk of Burn-</u> Disconnect power and allow product to cool before handling or servicing.

<u>Risk of Personal Injury-</u> Due to sharp edges, handle with care. Failure to comply with these instructions may result in serious injury (including death) and property damage.

DISCLAIMER OF LIABILITY: Cooper Lighting Solutions assumes no liability for damages or losses of any kind that may arise from the improper, careless, or negligent installation, handling or use of this product.

IMPORTANT: Read carefully before installing product. Retain for future reference.

NOTICE: Product may become damaged and/or unstable if not installed properly.

Note: Specifications and dimensions subject to change without notice.

ATTENTION Receiving Department: Note actual product description of any shortage or noticeable damage on delivery receipt. File claim for common carrier (LTL) directly with carrier. Claims for concealed damage must be filed within 15 days of delivery. All damaged material, complete with original packing must be retained.

NOTICE: Designed for indoor installation and use only. Dry location rated.

IMPORTANT SAFEGUARDS

When using electrical equipment, basic safety precautions should always be followed including the following:

a) READ AND FOLLOW ALL SAFETY INSTRUCTIONS.

b) Do not use outdoors (this item may be omitted if the product is suitable for outdoor use).

c) Do not let power supply cords touch hot surfaces.

d) Do not mount near gas or electric heaters.

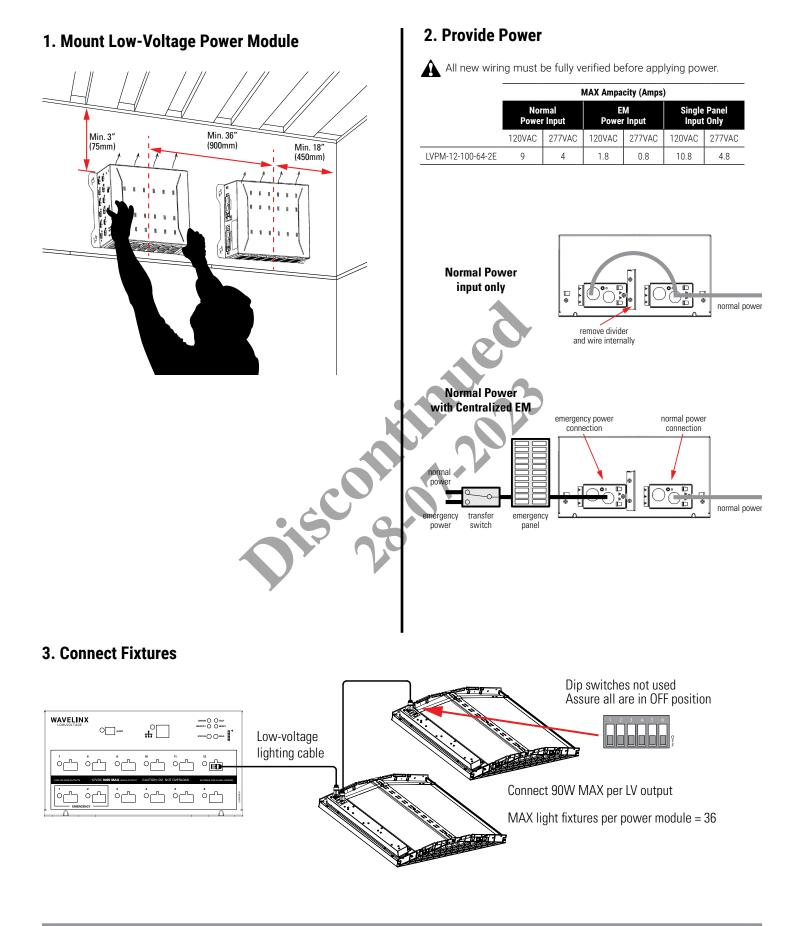
e) Equipment should be mounted in locations and at heights where it will not readily be subjected to tampering by unauthorized personnel.

f) The use of accessory equipment not recommended by the manufacturer may cause an unsafe condition.

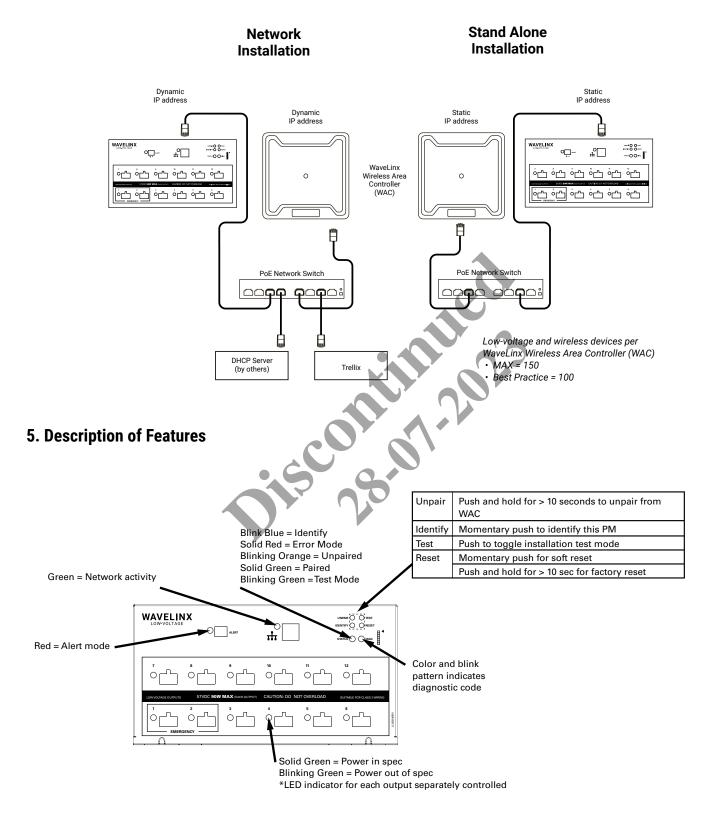
g) Do not use this equipment for other than intended use.

SAVE THESE INSTRUCTIONS





4. Wiring Diagram



6. Alert Connection (if required)

WAVELINX WAVELINX WAVELINX -----**" "**[**.**"□ •00--- **[** ---------0 0----فرئم فرئم فرئم فرئم فرئم فرئم وليها وليا وليا وليكاه وليكاه وليها

18 AWG unshielded twisted pair cable up to 300ft. Maintain polarity between units.

Note:

- Out of box behavior is as follows: Fixtures with integrated sensors will illuminate at 75% when occupied. Sensors will time out after 1 20 minutes and then go to 0%. Fixtures without integrated sensors will illuminate at 75%.
- Consult WaveLinx manual for commissioning and operation. 2
- З. See WaveLinx website for optional components.

Warranties and Limitation of Liability

TINS aP Please refer to www.cooperlighting.com for our terms and conditions.

Garanties et limitation de responsabilité

Veuillez consulter le site www.cooperlighting.com pour obtenir les conditions générales.

Garantías y Limitación de Responsabilidad

Visite www.cooperlighting.com para conocer nuestros términos y condiciones.



Cooper Lighting Solutions 1121 Highway 74 South Peachtree City, GA 30269 P: 770-486-4800 www.cooperlighting.com For service or technical assistance 1-800-553-3879

Canada Sales 5925 McLaughlin Road Mississauga, Ontario L5R 1B8 P: 905-501-3000 F: 905-501-3172 © 2020 Cooper Lighting Solutions All Rights Reserved.

Product availability, specifications, and compliances are subject to change without notice.