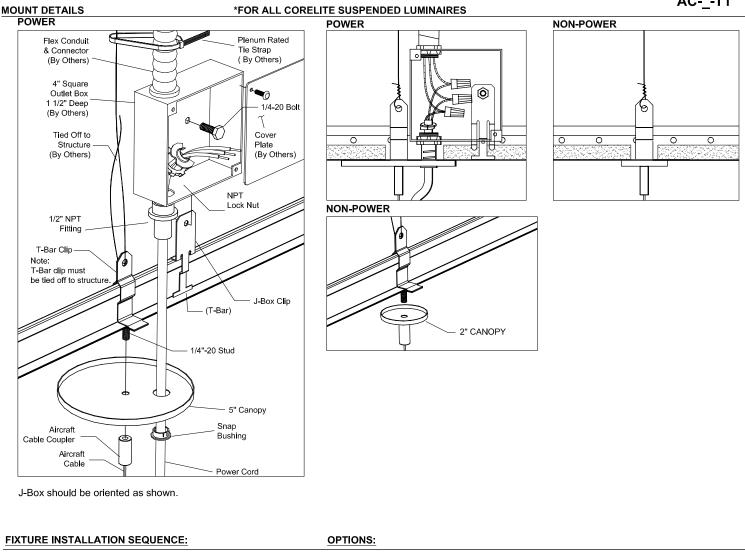
# <u>Corelite</u>

## INSTALLATION

Corelite luminaires are precision tooled for simple trouble free contractor installation. Standard aircraft cable connects directly to a 1/4-20 stud at all mounts. Suspension points are 4'-0", 8'-0" or 12'-0" on center. Standard drop lengths are 12", 15", 18", 21", 24" & 27". Optional cable adjuster (AC48,AC120,AC240,AC300,AC360).

### T-BAR - STANDARD INTERFACE (Connection at Ceiling) Aircraft Cable Mounting

AC- -T1

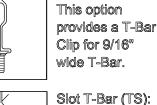


1. Layout mounting locations.

- 2. Ensure that power feed is at the UL end of the fixture. Power feed: to be installed to local/national electrical codes by a Certified Electrician.
- 3. Install T-Bar clip to T-Bar and tie back to structure.
- 4. Place canopy over caddy clip stud and attach aircraft cable.
- 5. At the end of the 4 x 4 Square Outlet Box break KO in corner and secure 1/2" NPT fitting to box.
- 6. Clip J-Box Clip to T-Bar.
- 7. Secure J-Box to J-Box Clip using 1/4"-20 bolt.
- 8. Secure Snap Bushing to canopy and align up to NPT fitting.
- 9. Install solid or flexible conduit from power source to 1/2" cable
- fitting and secure to tie wire using Plenum Rated Tie Strap. 10. Feed power cord through canopy and J-Box, then install metal
- strain relief. 11. Attach wires ensuring all connections are properly matched.
- 12. Cover J-Box using appropriate cover plate.







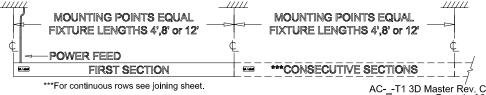


<u>Slot T-Bar (TS):</u> This option provides a T-Bar Clip for 9/16" x 5/16" slotted T-Bar.

9/16"T-Bar (T9):

#### MOUNTS LOCATIONS

AIRCRAFT CABLES SIT IN .368" FROM THE END OF THE FIXTURE.





out notice Page 1 of 2

<sup>1</sup> Not all options available. Please consult your Cooper Lighting Solutions Representative for availability. specifications and Dimensions subject to change without notice P

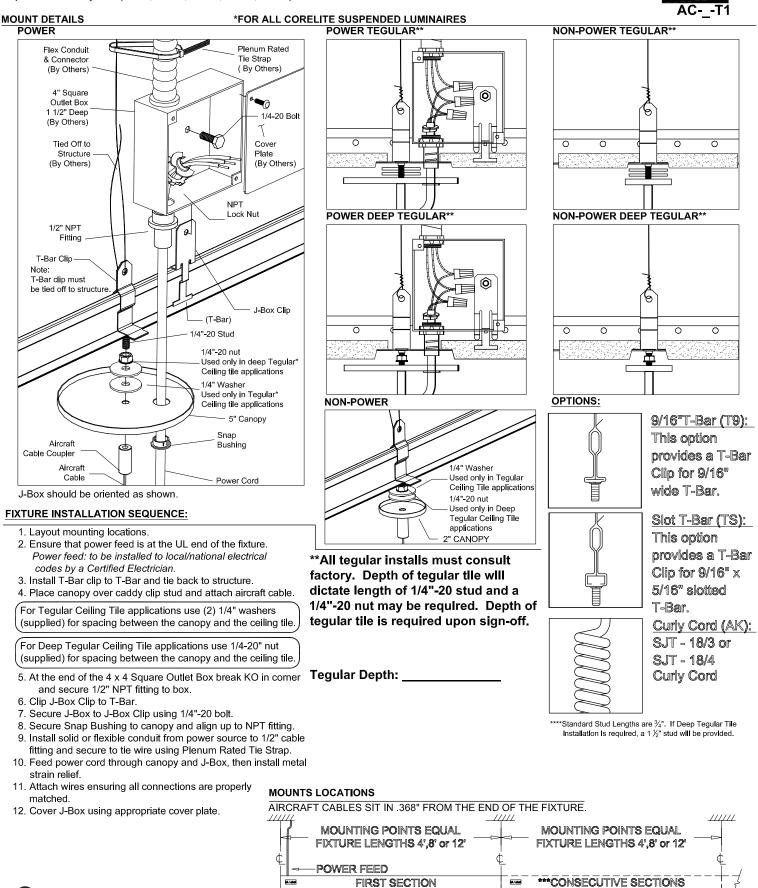
# <u>Corelite</u>

## INSTALLATION

Corelite luminaires are precision tooled for simple trouble free contractor installation. Standard aircraft cable connects directly to a 1/4-20 stud at all mounts. Suspension points are 4'-0", 8'-0" or 12'-0" on center. Standard drop lengths are 12", 15", 18", 21", 24" & 27". Optional cable adjuster (AC48,AC120,AC240,AC300,AC360).

### T-BAR - \*\*TEGULAR CEILING INTERFACE (Connection at Ceiling) Aircraft Cable Mounting

craft Cable Mounting





\*\*\*For continuous rows see joining sheet.

AC-\_-T1 3D Master Rev. C Page 2 of 2

<sup>1</sup> Not all options available. Please consult your Cooper Lighting Solutions Representative for availability. specifications and Dimensions subject to change without notice