Description

The Halo RL4 Wireless is a complete LED Baffle-Trim Module for 4" aperture recessed downlights. When paired with a ZigBee based system, the RL4 Wireless can perform dimming, white tuning, scheduling, grouping, geo-fencing, automations, and remote access all through a mobile device. The RL4 Wireless is for use with Halo, and is UL Certified for use with compatible 4" housings. The RL4 Wireless lens provides uniform illumination and wet location listing. Precision construction makes any housing AIR-TITE for added savings and code compliance.

Specification Features

Wireless Systems

- Certified for use with Wink and SAMSUNG Smartthings hubs
- Group, Schedule, Geo-fence, and automate lighting actions through hub manufacturer's app
- Utilizes ZigBee Home Automation
 protocol
- Wireless functionality requires internent connection to Hub

Wireless Pairing

 See Halo LED RL56 and RL4 Quick Start guide for wireless setup, guidance and troubleshooting

Module - Trim

- Module construction includes LED Array, heat sink, reflector, lens, baffle and trim ring
- · Regressed baffle
- Heat sink designed to conduct heat away from the LED Array keeping the junction temperatures below specified maximums, even when installed in insulated ceiling environments

Optics

- Regressed lens
- Impact-resistant polycarbonate
- Convex form and lamp-like appearance
- Diffuse for even illumination

Mounting

 Push-N-Twist universal installation clips are designed to fit 4" compatible housings

Housing Compatibility

See Housing Compatibility

2.43″

[61.7mm]

5.12″

130.13mm]

LED

 Mid power led array provides a uniform source with high efficiency and no pixilation

- 90 CRI minimum, R9 greater than 50
- Color accuracy within 3 SDCM at the CCT end points and 4 SDCM in between end points, provide color accuracy and uniformity
- Color Temperature (CCT) has an adjustable range from 2700K to 5000K (factory default 3000K)
 L70 at 50,000 hours
- E/0 at 00,000 moars

LED Chromaticity

- A tight chromaticity specification ensures LED color uniformity, sustainable Color Rendering Index (CRI), and Correlated Color Temperature (CCT) over the useful life of the LED
- LED chromaticity of 3 SDCM meets ENERGY STAR[®] color standards

Gaskets

 Closed cell gasket achieves restrictive airflow and wet location requirements without additional caulking

Driver

- Integral 120V 50/60Hz constant current dimmable driver provides high efficiency operation
- In the app, continuous dimming from 100% to 5%
- Not recommended for use with any in-wall dimmers
- Dimming to 5% is best assured when using Halo recommended hub manufactures
- Inline electrical quick connect and E26 adapter (provided) provides
- mains connections
 Consult instruction sheets and quick start guide for more information

Catalog # Type Project Date Comments Date Prepared by Image: Comment of the second of t

Designer Skins (sold separately) RL4 skins are accessory rings that attach to the RL4 for a permanent

finish. Refer to the RL4 accessories specification sheet for details • White (Paintable)

- Vvnite (Painta)
 Satin Nickel
- Tuscan Bronze

Compliance

- UL Certified for use with Halo housings and for use with other's housings, see instruction sheet for conditions of acceptability
- Air-Tite certified per ASTM E283
- Wet and Damp Location listed
- Suitable for use in clothes closets when installed in accordance with the NEC 410.16 spacing requirements
- EMI/RFI emissions per FCC 47CFR Part 15B
- Contains no mercury or lead and RoHS compliant
- Photometric testing in accordance with IES LM-79-08
- Lumen maintenance projections in accordance with IES LM-80-08 and TM-21-11
- Can be used for State of California
- Title 24 high efficacy luminaire compliance. Complies with Title 24 JA8-2016-E
- Can be used for International Energy Conservation Code (IECC)
- FCC ID: 2AKCY-RL4ZHA
- IC: 4706A-RL4ZHA

Warranty

Five year limited warranty, consult website for details. www.cooperlighting.com





Refer to ENERGY STAR® Qualified Products List. Can be used to comply with California Title 24 High Efficacy requirements. Certified to California Appliance Efficiency Database under JA8.





RL4 Wireless

4-Inch LED Recessed Retrofit Module-Trim

90CRI CCT Adjustable

Range from 2700K-5000K

FOR USE IN INSULATED CEILING AND NON- INSULATED CEILING RATED HOUSINGS

HIGH-EFFICACY LED WITH INTEGRAL DRIVER

Energy Data

RL4 Series (Values at non-dimming line voltage)
Minimum Starting Temp: -30°C (-22°F)
EMI/RFI: FCC Title 47 CFR, Part 15, Class B (Consumer)
Sound Rating: Class A
Input Voltage: 120V
Power Factor: >0.90
Input Frequency: 60Hz
THD: <20%
Input Power: 8.18W
Input Current: 0.07A
Maximum IC (Insulated Ceiling) Ambient Continuous Operating Temperature: 25°C (77°F)
Maximum Non-IC Ambient Continuous Operating Temperature: 40°C (104°F)
Watt-Hour: 8.18Wh





Ordering Information

Sample Number: RL460WHZHA69 - 4" Retrofit LED Module, Zigbee HA, 90CRI, Matte White

Complete unit includes a RL4 Baffle-Trim LED Module and a 4" compatible housing, ordered separately. Optional accessory designer trim ring ordered separately.

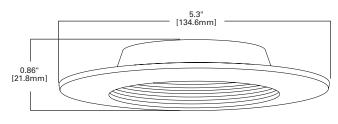
Module	Finish	Protocol	Lumens	CRI
RL460= 4" Retrofit Baffle Trim, LED Module, ZigBee Wireless, 90CRI,	WH=Matte White	ZHA=ZigBee Home	6=600 lumens (nominal)	9 =90 CRI
Tunable White 2700K-5000K		Automation		

Housing Compatibility

The RL4 is UL Certified in Halo recessed housings and for use with any 4 inch diameter recessed housing constructed of steel or aluminum with an internal volume that exceeds 62.3 in³ in addition to those noted below:

Compatible Halo LED Housings with LED luminaire connector (high-efficacy compliant)					
HALO	Recessed Can Size	Catalog Number			
LED	4"	H995ICAT, H995RICAT, H245ICAT, H245RICAT			
Compatible Halo Incandescent E26 Screwbase Housings					
	Recessed Can Size	Catalog Number			
HALO	4"	H99ICAT, H99TAT, H99RTAT, E4ICATSB, E4TATSB, E4RTATSB			

Designer Trim Dimensions



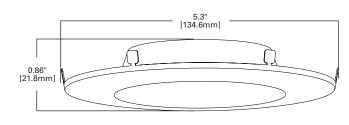




RL4TRMTBZB Tuscan Bronze

BZB onze

RL4TRMSNB Satin Nickel





RL4TRMWH

White (Paintable)



Tuscan Bronze

RL41

RL4TRMSN Satin Nickel

Lighting Facts

RL4TRMWHB

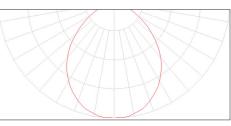
White (Paintable)

Light Output (Lumens)	535
Watts	1015118
Lumens per Watt (Efficacy)	66.88
Light Color 3000	(Bright White)
Light Color Correlated Color Temperature (CCT) 3000	(Bright White)
Light Color Correlated Color Temperature (CCT) 3000 Warm White Bright White	9 (Bright White) Daylight
Correlated Color Temperature (CCT)	

Model Number: RL460WHZHA69-3000K Type: Luminaire - Downlight

Photometric Data

RL4 Series Photometric*					
RL460WHZHA69-3000K					
Luminaire lumens		535			
Input watts		8			
LER (LPW)		66.9			
Spacing Criteria	0-180	1.18			
	90-270	1.18			
	Diagonal	1.26			
Beam angle (degrees)		93.1			
Field angle	141.1				
Zonal lumen	Lumens	% Lumens			
0-30	189	35.3			
0-40	300	56			
0-60	475	88.8			
0-90	535	100			



* Tested in accordance with IES LM63. Field results may vary.



Cooper Lighting Solutions 1121 Highway 74 South Peachtree City, GA 30269 P: 770-486-4800 www.cooperlighting.com

Specifications and dimensions subject to change without notice.