DESCRIPTION

The RSQ5 is an integrated LED module / trim with a square shallow lens suitable for new construction, remodel and retrofit installation. Certified for use with Halo and compatible 5" housings and can be used with housings in direct contact with insulation. Integral gasket provides airtight compliance in non-airtight housings, provides code compliance and additional energy savings. Use for general area lighting in low to medium height ceilings where energy savings and long life are desired.

Catalog #	Type
Project	
Comments	Date
Prepared by	

SPECIFICATION FEATURES

MODULE

- Module / trim is field interchangeable and upgradable, LED module consists of LED array, optical assembly, driver and self-flanged trim
- Integral aluminum heat sink provides passive thermal cooling achieving L70 at 70,000 hours in IC and non-IC applications.

LED ARRAY

- Plurality of mid-power LEDs provide a uniform source with high efficiency and long life
- Available in 90 CRI minimum, R9 greater than 50 and color accuracy within 4 SDCM provides color accuracy and uniformity
- Available in 2700, 3000, 3500 and 4000 K fixed CCT
- Optional field selectable color temperature, select from 2700, 3000, 3500, 4000 and 5000 K CCT

OPTICAL ASSEMBLY

- Precision molded optic organizes source flux into wide distribution, useful for general area lighting
- Regressed flat lens provides uniformity
- Meets Energy Star color angular uniformity requirements, color deviation is less than 0.006 u' v

CONNECTORS

 Two-conductor wire mount CJT type connector is rated for 120V and mates with LED housings or E26 adapter (provided)

DRIVER

- Standard 1E constant current driver option with 120V 60 Hz input provides quiet operation
- Leading or trailing edge phase cut dimming to 5% with select controls, meets CAT24 flicker requirements

RETENTION

- Steel torsion springs hold module securely in the housing
- Rotates ± 45° allowing trim to be aligned with architecture
- Module / trim can be removed from below the aperture for service or replacement
- Optional friction blades (provided) for installation in housings without torsion spring receivers

TRIM

- Die cast aluminum trim can be removed in the field and replaced with optional designer series trims to match many décors
- Step baffle provides additional cutoff to source

GASKETS

 Closed cell gaskets achieve restrictive airflow requirements without additional caulking

COMPLIANCE

- UL Certified Safety, US & CA when used with Halo and other's housings, see instruction sheet for conditions of acceptability
- Wet location listed and IP55 ingress protection rated, covered ceiling only

- Airtight per ASTM-E283-04
- Suitable for use in clothes closets when installed in accordance with the NEC 410.16 spacing requirements
- EMI/RFI emissions per FCC 47CFR Part 15 consumer limits
- Contains no mercury or lead and RoHS compliant
- Photometric testing in accordance with IES LM-79-08
- Lumen maintenance projections in accordance with IES LM-80-08 and TM-21-11
- Can be used for State of California Title 24 high efficacy LED compliance under JA8, reference Modernized Appliance Efficiency Database System (MAEDBS) for 2016 JA8 High Efficacy Lighting
- Certified to State of California Title 20, State-regulated LED Lamp; reference Modernized Appliance Efficiency Database System (MAEDBS) for State-regulated LED Lamp
- ENERGY STAR® certified, reference "Certified Light Fixtures" database

WARRANTY

 Five year limited warranty, consult website for details. www.cooperlighting.com



RSQ5

5-Inch Square All-Purpose LED Retrofit Module

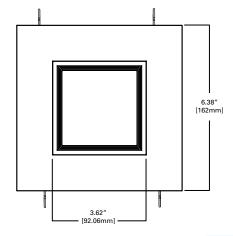
Up to 900 Lumens

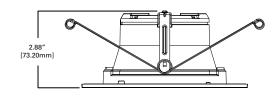


2700K • 3000K • 3500 4000K • 5000K

ENERGY DATA				
Lumens	900 Series			
Input Voltage	120V			
Input Current	82 (mA)			
Input Power	9.8 (W)			
Inrush (A)	0.69 @ 14mS			
THD	≤ 20%			
PF	≥ 0.90			
T Ambient	-40° - +40°C			
Sound Rating	≤ 21dba			

DIMENSIONS





















ORDERING INFORMATION

SAMPLE NUMBER: RSQ5089301EMWWB

	Models	Lumens	CRI / CCT	Driver	Finish	Accessories
935 = 90 CRI (min), 3500 K CCT 940 = 90 CRI (min), 4000 K CCT 9FS = 90 CRI minimum, field selectable CCT, choose 2700, selectable CC	RSQ5 = 5" all- purpose square LED module	08 = 800 lumens (nominal)	930 = 90 CRI (min), 3000 K CCT 935 = 90 CRI (min), 3500 K CCT 940 = 90 CRI (min), 4000 K CCT 9FS = 90 CRI minimum, field selectable CCT, choose 2700,	phase cut 5% dimming	MWWB = matte white flange and baffle	RSQ5TRMMW = 5" square trim, matte white flange and splay, field paintable RSQ5TRMSNB = 5" square trim, satin nickel flange and baffle RSQ5TRMTBZB = 5" square trim, tucson bronze flange and baffle

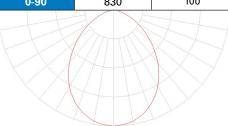
H550ICAT = 5" IC, airtight, new construction LED housing, 120/277V H550RICAT = 5" IC, airtight, remodeler LED housing, 120/277V E550RICAT = 5" IC, airtight, new construction LED housing, 120/277V E550RICAT = 5" IC, airtight, remodeler LED housing, 120/277V E5ICAT = 5" IC, airtight, new construction E26 housing, 120V E5RICAT = 5" IC, airtight, remodeler E26 housing, 120V E5TAT = 5" Non-IC, airtight, remodeler E26 housing, 120V E5TAT = 5" Non-IC, airtight, new construction E26 housing, 120V

ESTATNB = 5" Non-IC, airtight, new construction, no socket bracket E26 housing, 120V H25ICAT = 5" IC, airtight, shallow new construction E26 housing, 120V H25ICATNB = 5" IC, airtight, shallow new construction, no socket bracket E26 housing, 120V H5ICAT = 5" IC, airtight, new construction E26 housing, 120V H5ICATNB = 5" IC, airtight, new construction, no socket bracket E26 housing, 120V H5RICAT = 5" IC, airtight, remodeler E26 housing, 120V H5RT = 5" Non-IC, remodeler E26 housing, 120V H5T = 5" Non-IC, new construction E26 housing, 120V

H5TNB = 5" Non-IC, new construction, no socket bracket E26 housing, 120V


PHOTOMETRIC DATA

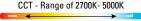
RSQ5089FS1EMWWB (3000K)				
Luminaire lumens		830		
Input watts		9.4		
LER (LPW)		88.3		
Spacing Criteria	0-180	1.16		
	90-270	1.16		
	Diagonal	1.26		
Beam angle (degrees)		90.3		
Field angle (degrees)		143.9		
Zonal lumen	Lumens	% Lumens		
0-30	287	34.5		
0-40	453	54.5		
0-60	723	87.1		
0-90 830		100		




^{*} Tested in accordance with IES LM63. Field results may vary.

Color Metric Summary - 3000K





Product Specifications



CATALOG NUMBER	CCT	CRI	Lumens	Power (W)	LPW
RSQ5089FS1EMWWB	2700K	91	812	9.3	87.3
RSQ5089FS1EMWWB	3000K	93	830	9.4	88.3
RSQ5089FS1EMWWB	3500K	94	872	9.4	92.8
RSQ5089FS1EMWWB	4000K	94	885	9.3	95.2
RSQ5089FS1EMWWB	5000K	92	905	9.3	97.3