Catalog #	Date	Prepared by	
Project	Туре	Notes	





# SLST SOLAR AREA FLOODLIGHT

# WITH ALL-IN-ONE DESIGN AND 3 MODES OF OPERATION





## **INTERACTIVE MENU**

- Order Information page 5
- Product Specification page 6
- Product Warranty page 6
- Product Dimensions page 5
- Photometric Data\_page 6

## **PRODUCT CERTIFICATION**







Halo Outdoor all-in-one integrated solar floodlight adds safety and security to your home, property, or business with its ultra bright, long-lasting, all-weather lighting. It comes with an efficient solar panel for a seamless experience. Choose from 4 lumen packages and mount up to 15ft. With 3 selectable modes and integrated dusk-to-dawn functionality, it's perfect for rural and off-grid areas. Easy to install with a 1-year warranty.

#### **TOP PRODUCT FEATURES**























REMOTE

CONTROL





- Durable weather resistant polycarbonate construction with IP65 rating
- · Rechargeable Li-Ion battery pack included
- Three operation modes: Motion Mode, Dusk-to-dawn mode, Motion + Dusk-to-dawn mode
- Top mounted solar panel ensures light is easily adjustable up and down for optimum positioning for direct sunlight
- High-efficiency solar panel, waterproof and dustproof construction, and high-impact ABS polycarbonate lens for ultra durability
- Motion sensor with 120-degree detection zone and 20-ft detection distance
- Adjustable LED panels enable user to direct light further outward if preferred
- Wall and pole mount accessories included
- IP65 Rated-Perfect for outdoor applications
- · Available in textured bronze finish
- 1-year warranty





# **TYPICAL APPLICATIONS**



#### **COMMERCIAL & RESIDENTIAL OUTDOOR**

- Garages
- Carports
- Driveways
- Loading Bays
- Warehouses

- Apartment Complexes
- Hotels
- Offices
- General Security Lighting

Or anywhere where trenching wire is cost prohibited. Put light anywhere simply and easily with Solar Power!

# **MOUNTING LOCATION BEST PRACTICES**



Most hours of direct sunight, unblocked by trees or buildings



Limited or no direct sunight, shaded or blocked by trees or buildings



Warmer location with predominant sunshine Maximum performance



Cold location with consecutive cloud covered days = Possible inconsistent performance

#### PRODUCT FEATURE HIGHLIGHTS

# **ALL IN 1 DESIGN** WITH REMOTE CONTROL



# **MULTIPLE WAYS** TO MOUNT



Mount light fixture to wall using included lag screws



**POLE MOUNT** Pole Mount (pole sold separately) by using included hardware



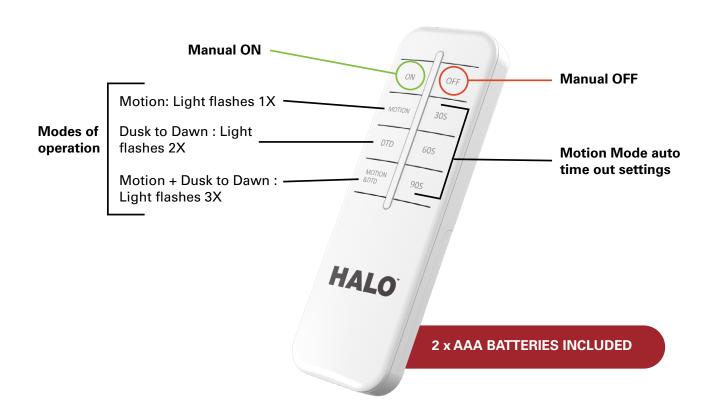
# PRODUCT FEATURE HIGHLIGHTS (CONTINUATION)

#### INTEGRATED MOTION SENSOR



Fixture can be mounted 15' high and motion sensor has a detection angle (range) of 120 Degrees and can detect people up to 20' away.

#### **REMOTE CONTROL SETTINGS**







#### **MODES OF OPERATION**









# **MOTION ACTIVATED MODE**











Fixture on @ 12% all

night

# **DUSK to DAWN + MOTION ACTIVATED MODE**



MOTION





Catalog Number	Initial Lumen Output	Operation Mode	Lumens in Motion Mode	Lumens in D2D Mode	Initial Lumen	Final Lumen	Runtime
		Motion	1000	NA	1000	500	90 Min
SLST105MB	1000LM	Motion + D2D	300 (30 Min)	80	80	0	11 Hrs 30 Min
		D2D	NA	120	120	0	12 hrs
		Motion	1500	NA	1500	750	90 Min
SLST155MB	B 1500LM	Motion + D2D	450 (30 Mins)	120	120	0	11 Hrs 30 Min
		D2D	NA	180	180	0	12 hrs
		Motion	3000	NA	3000	1500	90 Min
SLST305MB	5MB 3000LM	Motion + D2D	900 (30 Mins)	240	240	0	11 Hrs 30 Min
		D2D	NA	360	360	0	12 hrs
		Motion	4500	NA	4500	2250	90 Min
SLST455MB	4500LM	Motion + D2D	1350	360	360	0	11 Hrs 30 Min
		D2D	NA	540	540	0	12 hrs

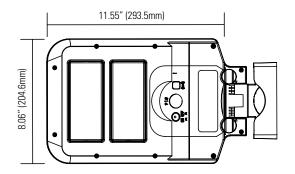


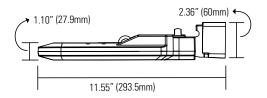
# **ORDER INFORMATION**

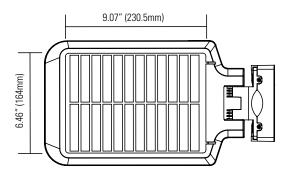
Catalog	Description	Material No.	UPC	Case	Case Dimensions (in.)			Weight
Number	-			Qty	L	w	Н	(lbs)
SLST105MB	SOLAR STRT LIGHT,1000LM,5000K,MTN+D2D,BR	13631761	080083273386	4	15.35	8.27	2.56	3.53
SLST155MB	SOLAR STRT LIGHT,1500LM,5000K,MTN+D2D,BR	13631762	080083274109	4	15.35	8.27	2.56	3.53
SLST305MB	SOLAR STRT LIGHT,3000LM,5000K,MTN+D2D,BR	13631763	080083274123	4	20.87	8.27	2.56	5.26
SLST455MB	SOLAR STRT LIGHT,4500LM,5000K,MTN+D2D,BR	13631764	080083274147	4	20.87	8.27	2.56	5.26

# **PRODUCT DIMENSIONS**

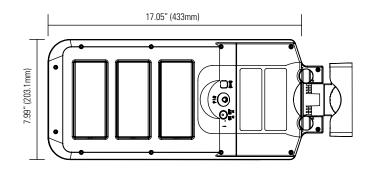
### SLST105MB SLST155MB




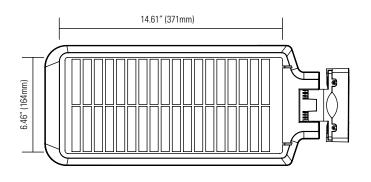




### SLST305MB SLST455MB











#### PRODUCT SPECIFICATIONS

- Durable polycarbonate housing suitable for wet locations
- All-in-one design that includes fixture housing, solar panel, battery, and LED light source
- UV stable polycarbonate housing
- LED indicator light provides battery charging & discharging status

#### **Optics**

- · Produces rated lumens when fully charged
- 5000K CCT perfect for security applications
- Clear lens for maximum light output

- 3 different operating modes configurable with included RF Remote control and also including standard On/Off functionality.
  - Motion Mode
  - · Dusk to Dawn Mode
  - Motion + Dusk to Dawn Mode
- Auto Time Out settings of 30S, 60S & 90S when using motion mode before light turns off
- Dimming levels determined by selected mode of operation.
- Remote Control Range: 20ft-25ft (unobstructed)

#### **Motion Sensor**

- Passive Infrared motion sensor with a 120° detection range.
- Maximum detection distance of 20'.

#### Mounting

- Wall mount using included (2) lag screws and washers.
- Pole mount to any standard 2" curved pole (sold separately) with included U-bolt
- Mounting hardware included in packaging.

#### Electrical

- 120° Motion sensor with detection range up to 20 feet.
- Integrated rechargeable Li-Ion battery pack
- 90-minute continuous runtime on a full charge in motion mode
- Maintenance free LEDs with estimated 50,000 hours lifespan based on LM-80 results and TM-21 calculations.
- Rated for ambient operating temperature range from 32°F (0°C) to 104°F (40°C)
- Integral photocell allows for nighttime ON / daytime OFF operation

#### Compliance

- IP65 Rated- Perfect for demanding outdoor applications.
- Contains no mercury or lead RoHS compliant (RoHS 2.0)
- Photometric testing in accordance with IES IM-79-08
- Lumen maintenance projections in accordance with IES LM-80-08 and TM-21-
- UN38.3 transportation certified

#### Battery

- Total battery capacity of 90 minutes if run continuously at full brightness.
- Battery recharge time of 8 hours in full direct sunlight
- Batteries are not removable or replaceable.

**Textured Bronze Finish** 

#### Warranty

· One year limited warranty, consult website for details. www.cooperlighting.com

#### **OPTIONAL ACCESSORIES (SOLD SEPARATELY)**



SBL-RC Solar Barn Light, Remote Control

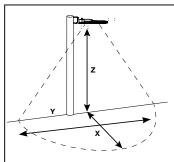


**EA24** 24in Mounting Arm for Area Lights

#### **PHOTOMETRIC DATA**

Series	Battery capacity (WH)	Delivered Lumens (Im)	CCT (K)	CRI
SLST105MB	16.28	1000	5000K	70
SLST155MB	16.28	1500	5000K	70
SLST305MB	32.56	3000	5000K	70
SLST455MB	48.84	4500	5000K	70

# SUGGESTED MOUNTING HEIGHT



Minimum Footcandl	0.50 FC								
Mounting Height (Z)		8′		10′		15′		20'	
Catalog Number	Lumens	Х	Y	х	Υ	Х	Υ	Х	Υ
SLST105MB	1118	12	24	13	26	14	29	/	/
SLST155MB	1547	12	27	14	30	16	33	/	/
SLST305MB	2953	16	33	17	36	21	42	/	/
SLST455MB	4293	17	35	20	41	24	48	26	52

X = Forward Throw Y = Wall Spread

**Z** = Mounting Heights

Cooper Lighting Solutions

1121 Highway 74 South Peachtree City, GA 30269

P: 770-486-4800

Forward throw X = 1/2 Y for wall-mount applications only

subject to change without notice

See IES files for detailed photometry

