Project	(Catalog #	Туре	
Prepared by	,	Notes	Date	



Interactive Menu

- Order Information page 2
- Product Specifications page 2
- Photometric Data page 4
- Product Warranty

Top Product Features

- · Single driver powers multiple LED fixtures connected by low voltage cable
- Selectable CCT: 2700K, 3000K, 3500K, 4000K, 5000K
- Direct mount does not require recessed housing or junction box
- 120-277V input, dimmable down to 5% with select 0-10V dimmers
- · Perfect for new construction or remodel work
- · Power supply is Non-IC, LED units are IC rated

Quick(†)Link Low Voltage System





HALO

QuickLink | RL6-DM 0-10V

Halo QuickLink Low Voltage Lighting Kit Canless Installation

Typical Applications

• Residential • Light Commercial

Product Certification













Refer to ENERGY STAR® Certified Products List. Can be used to comply with California Title 24 High Efficacy requirements Certified to California Appliance Efficiency Database under JA8. **Product Features**













Order Information

SAMPLE ORDER NUMBER: (1) RLQL6069FSE010DM-8PK, (5) RLQL6069FSE010DM

Purchase kit and additional fixtures separately.

Low Voltage Lighting Kit

Kit includes (1) 90W low voltage remote driver, 50ft of low voltage CMP cable, (8) RLQL6 fixtures

Model	Lumens	CRI/CCT	Driver	Installation	Kit Size
Model	Lumens	CRI/CCT	Driver	Installation	Kit Size
RLQL6 = 6-inch RL QuickLink Low Voltage Lighting	06 = 600 lumens (nominal)	9S = 90 CRI min, 5-color selectable CCT	E010 = 120-277V, 0-10V 5% dimming	DM = Direct mount canless installation	-8PK = 8 pack kit including driver
Notes	Notes	Notes	Notes	Notes	Notes

Additional Fixtures(1)

Driver NOT included. Connect additional fixtures to Low Voltage Lighting Kit.

Model	Lumens	CRI/CCT	Driver	Installation
Model	Lumens	CRI/CCT	Driver	Installation
RLQL6 = 6-inch RL QuickLink Low Voltage Lighting	06 = 600 lumens (nominal)	9S = 90 CRI min, 5-color selectable CCT	E010 = 120-277V, 0-10V 5% dimming	DM = Direct mount canless installation
Notes	Notes	Notes	Notes	Notes

(1) Maximum 13 fixtures per driver.

Accessories

Accessories
Mounting Frames ⁽²⁾ HL6NCMF = 6" new construction mounting frame HL6RSMF = 6" round and square mounting frame
Notes
(2) Due to its size, the QuickLink Remote Driver must mount to the building structure, not a mounting frame.

Fixture Count				
Model	Watts per Downlight	Max Downlights		
RLDM 6" 0-10V	6.7 W	13		

Product Specifications

Modules

- Module construction includes LED Array, heat sink, reflector, lens, baffle and trim ring.
- Regressed baffle
- Heat sink designed to conduct heat away from the LED Array

Gaskets

 Closed cell gasket achieves restrictive airflow requirements without additional caulking

LED Array

- Plurality of mid power LED's provides a uniform source with high efficiency and long life
- 90 color rendering index (CRI) minimum; R9 greater than 50 provides high color rendering
- Field selectable color temperature, select 2700K, 3000K, 3500K, 4000K or 5000K CCT; color accuracy within 4 SDCM
- Meets ENERGY STAR® color angular uniformity requirements

Optical Assembly

- · Regressed lens
- · Impact-resistant polycarbonate
- · Convex form and lamp-like appearance
- · Diffuse for even illumination

Junction Box

- Pre-galvanized steel driver/junction box with captive hinged junction box cover
- Hinged junction box for easier installation into ceiling plenum
- Three 1/2" conduit pry-outs
- Two Slide-N-Side™ non-metallic (NM) wire traps allows wiring outside the box
- Accepts NM cable types: 14-2, 14-3, 12-2, 12-3 (U.S.) and 14-2, 14-3, 12-2 (Canadian)
- Three 4-port push wire nuts with clear caps for quick and reliable mains voltage connections
- Integral mounting holes facilitate direct mounting to building structure

Drive

- 90W 120-277V, providing noise free operation
- Continuous flicker-free dimming down to 5% with select 0-10V dimmers
- Inline electrical quick connect provides low voltage connection to fixture fitting

Installation

- Can be installed in 1/2" to 1-1/4" thick ceilings
- Heat treated springs hold fixture fitting securely in the ceiling
- Halo QuickLink Quick Connectors allow for quick installation of additional fixtures

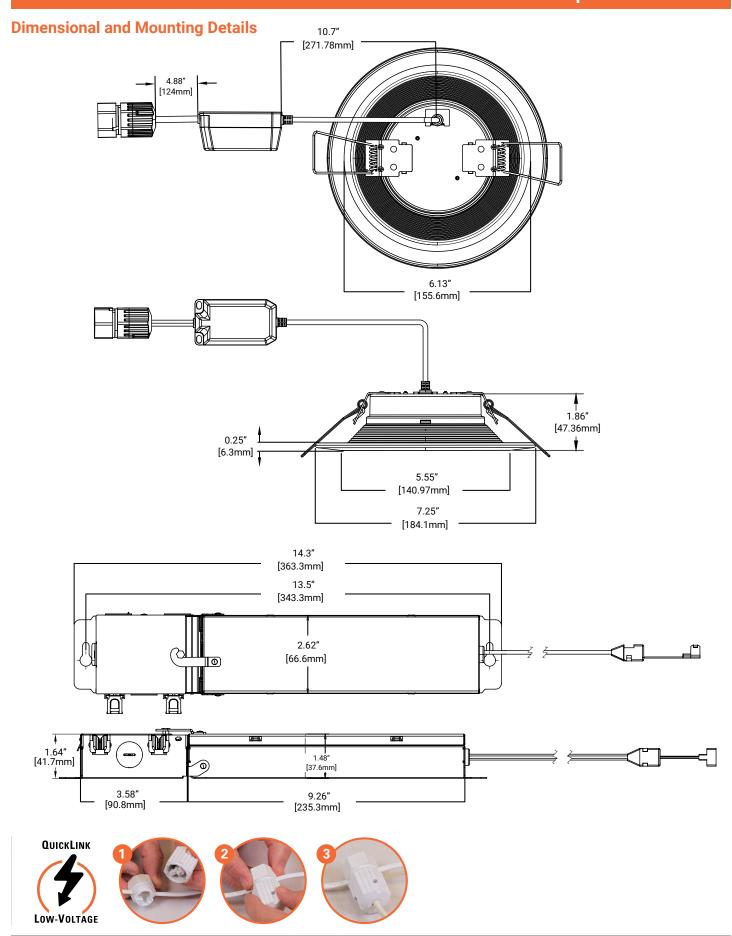
Compliance

- UL Certified for US and Canada
- UL Certified for US and Canada, type IC suitable for direct contact with air permeable insulation
- Not for use in direct contact with spray foam insulation, reference NEMA LSD57-2013
- Wet location listed and IP44 ingress protection
- · Air-tite per ASTM-E283-04
- Suitable for use in clothes closets when installed in accordance with the NEC 410.16 spacing requirements
- EMI/RFI emissions per FCC 47CFR Part 15 consumer limits
- · Contains no mercury or lead and RoHS compliant
- Photometric testing in accordance with IES LM-79-08
- Lumen maintenance projections in accordance with IES LM-80-08 and TM-21-11
- Compliant with California Title 24 High Efficiency LED under JA8, reference Modernized Appliance Efficiency Database System (MAEDBS) for 2019 JA8 High Efficacy Lighting
- ENERGY STAR® certified (reference "Certified Light Fixtures" database)

Warranty

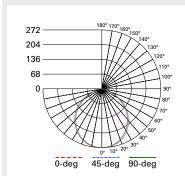
 Five year limited warranty, consult website for details. www.cooperlighting.com/warranty







Photometric Data



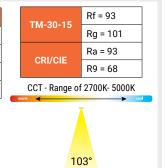
RLLV6069SE010WHDM-3000K-UNIT

Spacing criterion: (0-180) 1.22 (90-270) 1.22

(90-270) 1.24 (Diagonal) 1.34

Beam Angle: 103.3°
Field Angle: 103°
Lumens: 665
Input Watts: 6.7 W
Efficacy: 99.3 LPW
Test Report:
RLLV6069SE010WHDM-3000K-UNIT.ies

Zonal Lumen	Lumens	% Lumens	
0-30	209	32	
0-40	339	51	
0-60	576	87	
0-90	665	100	



Note: Lumen output may decrease based on distance from power supply and quantity of LED heads used.

Energy Data - 8 Pack Kit


Lumens	5320 lm @ 3000K		
Input Voltage	120V	277V	
Input Current	0.505 (A)	0.25 (A)	
Input Power	60 (W)	60 (W)	
Efficiency	89.1 (LPW)	89.1 (LPW)	
Inrush (A)	10 A @ 750 μS	11 A @ 850 μS	
THD	≤ 20%	≤ 30%	
PF:	≥ 0.9	≥ 0.83	
T Ambient	-30 - +40°C	-30 - +40°C	
Sound Rating	≤ 22 dba	≤ 22 dba	

RLQL6069FSE010DM - Individual Fixture						
	CCT	Watts	Lumens	LPW	CRI	
	2700K	6.7	645	96.3	92	
Individual	3000K	6.7	665	99.3	93	
Downlight	3500K	6.7	685	102.2	94	
600LM	4000K	6.7	690	103.0	94	
	5000K	6.7	675	100.7	92	

RLQL6069FSE010DM-8PK - System						
CCT Watts Lumens LPW						
	2700K	61.2	5160	84.3	92	
	3000K	59.7	5320	89.1	93	
8PK-System 4800LM	3500K	59.7	5480	91.8	94	
.0002	4000K	59.2	5520	93.2	94	
	5000K	60.6	5400	89.1	92	

Product Specifications

RLQL6069FSE010DM



Cooper Lighting Solutions 1121 Highway 74 South Peachtree City, GA 30269 P: 770-486-4800

www.cooperlighting.com